

Product description Switching device SG-A

APPLICATION

The switching device SG-A is used as differential pressure switch in dual-line centralized lubrication system. When the differtial pressure is 50 bar and/or 100 bar, it releases a pulse for the reversion of the directional control valve or for the monitoring of the system.

PRODUCT CHARACTERISTICS

- Switching pressure difference 50 or 100 bar
- Working pressure 400 bar



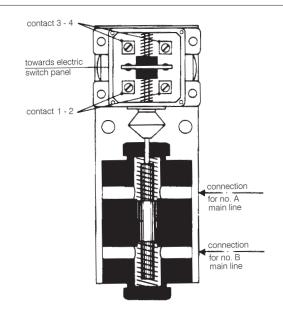
DESIGN

The switching device SG-A with ram, enclosed consists of a housing with a metallically sealing piston, which is held in its mid-position by means of two compression springs. Furthermore, it consists of a limit switch, which is fixed in its position by means of a safety plate, on which these parts are fixed.

FUNCTION

With lubricating cycle 1, lubricant is supplied to main line A. Main line B is relieved. Due to the pressure build-up in main line A, the piston is deísplaced downwards against the springiness of the lower compression spring. When the differential pressure between the two main lines is approx. 50 bar and/or 100 bar, the contacts 1 and 2 are closed via the piston at the limit switch. Due to this pulse, the 4/2-way valve is reversed via the electric control of the system.

The reversion of the 4/2-way valve causes lubricating cycle no. 2 to start, and lubricant is supplied to main line B while main line A is relieved. Due to the pressure build-up in main line B, the piston is displaced upwards against the springliness of the upper compression spring. When the pressure difference between the two main lines is approx. 50 bar and/or 100 bar, the contacts 3 and 4 are closed via the piston at the limit switch, and a new reversion process is initiated.





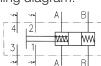
A	Code
1	SGA

В.	SWITCHING PRESSURE DIFFERENCE	Code
50 bar		05
100 bar		10

C. REVISION	Code
Status A	А

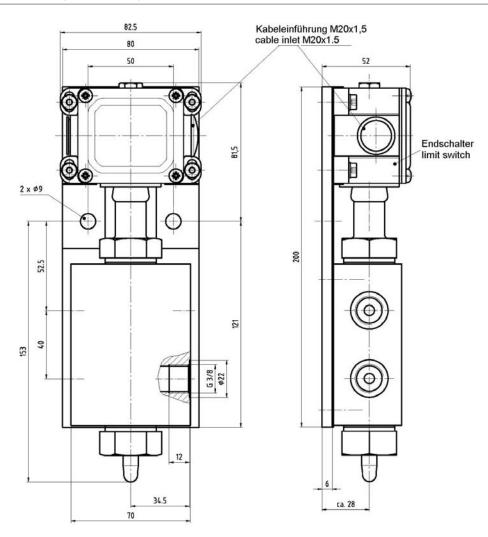
	D. ACCESSORIES	Code
wit	hout	00

SPECIFICATION Switching pressure difference : ______ 50 or 100 bar Working pressure : _____ max. 400 bar Output volume : _____ 0.7 cm³ Rated voltage : max. AC 240 V Contact rating : _____ min. 10 mA at DC 24 V Contact rating: _____ max. 3 A _____ max. 7500 VA Power rating at 500 V:. Protection system: ____ IP 65 Suitable lubricants on mineral oil basis: Lubricant greases ______ NLGI class 000 up to 3 DIN 51818 (51825) Oils _____ with a viscosity from 190 mm²/s at operating temperature Synthetic lubricants _____ on request between - 20°C and + 80°C Ambient temperature: Installation position : _____ optional Weight: _____ 3 kg witching diagram:





SPECIFICATION (Continuation)



EXAMPLE OF ORDER

EXAMPLE OF ORDER									
		Code							
		S	G	A	0	5	A	0	0
		_							
Type of appliance SG-A	Code: SGA								
Switching pressure difference 50 bar	Code: 05	_							
Revision Status A	Code: A	_							
Accessories without	Code: 00	_							



DELIMON Zentrale

Arminstraße 15
D-40227 Düsseldorf
Telefon: +49 211 7774 0
Telefax: +49 211 7774 210
kontakt@bijurdelimon.com

kontakt@bijurdelimon.com www.bijurdelimon.com

DELIMON Niederlassung Beierfeld

Am Bockwald 4 D-08344 Grünhain-Beierfeld

DELIMON Österreich

Lemböckgasse 49 Haus 2 / Stiege E 4.OG / Top E 4-3 A-1230 Wien

Telefon: +43 1 585 66 17 Telefax: +43 1 585 66 17 50 kontakt@bijurdelimon.com www.bijurdelimon.com

LUBRIMONSA Spain

Avda. Txori-Erri 38 48150 Sondica - (Vizcaya) Teléfono: +34 94 453 20 00 Fax: +34 94 453 25 00 spain@bijurdelimon.com

DENCO Lubrication Ltd. DELIMON-Cooling United Kingdom

Ramsden Court, Ramsden Road Rotherwas Industrial Estate Hereford, HR2 6LR Phone: +44 (0) 1432 365 000 Fax: +44 (0) 1432 365 001

info@delimon.co.uk www.bijurdelimon.com

BIJUR Products, Inc. France

P.O. Box 50
Z.I. de Courtabœuf
9, Avenue du Québec
91942 Courtabœuf Cedex
Tél.: +33 1 692 985 85

Fax: +33 1 692 963 63 contact@bijurdelimon.com

BIJUR Lubricating Ireland Ltd.

Gort Road Ennis, County Clare Tel.: +35 3 65 682 1543 Fax: +35 3 65 682 0327

www.bijurdelimon.com

Für reibungslose Bewegung For smooth motion